SOFTW

**FUNCTION SUMMARY** 



# TRANSMILLE :: THE CALIBRATION SPECIALISTS



SOLUTIONS IN CALIBRATION Transmille has over a decade's experience in calibration and instrumentation design & manufacture. Our products are in use throughout the world in both commercial and military laboratories, service centers and production facilities. Our reputation for innovation, reliability & value is second to none with complete solutions including instrumentation, software, support & training.

UKAS calibration is available for all Transmille products as a optional service.

FUNCTION	COMMENTS
CONTINUITY RESISTANCE SOURCE	HIACC OPTION AVAILABLE
CONTINUITY CURRENT MEASUREMENT	
INSULATION RESISTANCE SOURCE	<b>15kV TESTER ADAPTER OPTION</b>
INSULATION TEST VOLTAGE MEASUREMENT	16 <sup>th</sup> & 17 <sup>th</sup> EDITION COMPLIANT
AC VOLTAGE OUTPUT	CONTINUOUSLY MONITORED
RCD TEST TIME MEASUREMENT	
RCD TEST CURRENT MEASUREMENT	<b>AUTO WAVEFORM ANALYSIS</b>
RCD TEST DURATION MEASUREMENT	
LOOP RESISTANCE SOURCE	<b>AUTOLOOP OPTION AVAILABLE</b>
PAT EARTH BOND RESISTANCE	
PAT EARTH BOND CURRENT	
PAT INSULATION RESISTANCE	
PAT LEAKAGE	
PAT LEAKAGE TEST VOLTAGE	
PAT LOAD TESTING	
PAT FLASH VOLTAGE TESTING	OPTIONAL ADAPTER
PAT FLASH CURRENT TESTING	OPTIONAL ADAPTER
LINE VOLTAGE MEASUREMENT	CONTINUOUSLY MONITORED
BREAKDOWN VOLTAGE AND CURRENTS	6 VOLTAGE RANGES / 4 CURRENT RANGES

**MODEL 3200 ELECTRICAL TEST EQUIPMENT CALIBRATOR** 

CAL3200 **UKAS CALIBRATION CERTIFICATE** 

**INTERNAL OPTIONS OPTION HIACC** HIGH ACCURACY INSULATION RESISTANCE OPTION

**EXTENDED INSULATION RESISTANCE OPTION TO 10GOhms OPTION 10G** 

OPTION AUTOLOOP AUTOMATED LOOP (LINE-EARTH) MEASUREMENT **EXTERNAL OPTIONS OPTION EURO** 

**EUROPEAN FRONT PANEL SOCKET / LINE POWER PLUG AUSTRALIAN FRONT PANEL SOCKET / LINE POWER PLUG OPTION AUST** 

**EXTERNAL 12kV HIGH VOLTAGE PROBE** 

**CUSTOMER SPECIFIED REGION SUPPORT OPTION LINE** 

**OPTION FLASH** PAT FLASH TEST ADAPTER (CLASS 1 & CLASS 2)

**OPTION EXT15KV** 15kV INSULATION TESTER ADAPTER

**OPTION BDOWN HIPOT / BREAKDOWN TESTER ADAPTER** 

**OPTION PROBE GENERAL ACCESSORIES** 

3200SCASE **SOFT CARRY CASE** 

3200TCASE HARD TRANSIT CASE

3200CCP

PC-SU PROCAL PROFESSIONAL CALIBRATION SOFTWARE

**PROSITE** ON-SITE DATABASE MANAGEMENT SOFTWARE FOR PROCAL

WEB SERVICE DATA EXPORTER FOR PROCAL

**PROWEB** PROCAL-TRACK LABORATORY MANAGEMENT SOFTWARE PCT-SU

EVALUATION VERSIONS OF ALL SOFTWARE PACKAGES ARE AVAILABLE FROM www.transmille.com



UNIT 4 SELECT BUSINESS CENTRE, LODGE ROAD, STAPLEHURST, KENT. TN12 0QW. UNITED KINGDOM TEL: +44 (0) 1580 890700 FAX: +44 (0) 1580 890711

EMAIL: sales@transmille.com **WWW.TRANSMILLE.COM** 

Due to continuous development specifications are subject to change Windows is a registered trademark of Microsoft Corporation

All other product names mentioned herein may be trademarks of their respective companies

**AGENT** 

# **COMPLETE TESTING**



# 3200 SERIES

**ELECTRICAL TEST EQUIPMENT CALIBRATOR** 









### **MULTI FUNCTION ELECTRICAL TESTING**







**RCD / RCCB TESTERS** 



LOOP **INSTALLATION TESTERS TESTERS** 



PATs / EARTH **BOND TESTERS** 



HIPOT / **BREAKDOWN TESTERS** 



**SOURCES** 



# **Queen's Award Winning Products**

The 3200 complements the 3000 Series multi product calibrators, 8000 Series precision multimeters and ProCal Calibration software. This comprehensive range of Queen's award winning products provides the complete laboratory solution.

# **Ideal for On-Site Calibration**

- Robust, transportable design
- Lightweight (10kgs)
- Custom soft carry case option
- Option for local line Impedance compensation



# THE COMPLETE ELECTRICAL TEST SOLUTION

# **3200 SERIES**





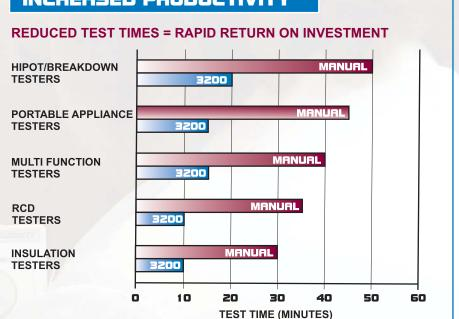
### **FAST, EFFICIENT ELECTRICAL CALIBRATION**

The industry established 3200 Series provides by far the fastest solution for the calibration of Loop & RCD Testers, PATs Insulation Testers, and also one of the safest solutions for calibrating Hi-Pot/Breakdown testers. Traditional testing practices required many items of test equipment and potential exposure to hazardous voltages with a typical multi function tester taking up to 45 minutes to calibrate.

Using the 3200 Series, calibration can be dramatically reduced to typically 15 minutes enabling safe, cost effective calibration to be put into practice offering fast return on investment.



# INCREASED PRODUCTIVITY



Dedicated mains sockets for Loop, RCD & PAT testers on the 3200 front panel avoids the need to make connection of mains/line voltages using 4mm type test leads. This important safety feature eliminates any risk of shock to the engineer as connections are made with standard mains / line plugs - regional sockets available.

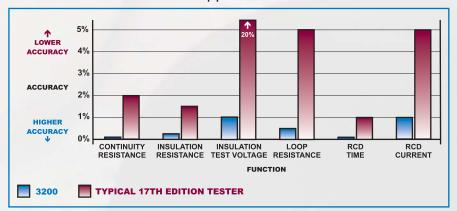
Loop and RCD testers can simply be plugged directly into the dedicated front panel mains/line socket - the advantages of this are:

- **☑ ELIMINATES THE RISK OF SHOCK TO THE OPERATOR**
- **☑ REMOVES THE POSSIBILITY OF INCORRECT CONNECTION CAUSING UUT DAMAGE.**
- **☑ FASTER CALIBRATION WITH EASIER CONNECTION,** LESS TRAINING FOR OPERATORS.
- **☑ REDUCED UNCERTAINTY WITH FEWER CONNECTIONS** FOR LOOP IMPEDANCE CALIBRATION.

PAT testers plug directly into the 3200 IEC inlet socket using the calibrated lead supplied. The earth bond lead clips on to the earth bond post. This terminal is electrically floating with respect to mains earth allowing calibration of PATs which cannot be used on earthed appliances.

For flash voltage measurement the external adapter allows the HV probe from the PAT to be pushed down onto a measurement point on the adapter.

The 3200 has been designed from the outset as a high accuracy reference for testing of electrical test equipment. Its accuracy provides a superior stand-off ratio better than 4:1 - essential for accurate, repeatable testing.



# 3200 SERIES 17th EDITION ELECTRICAL TEST EQUIPMENT CALIBRATOR

200ms

DURATION SET TIME SET I(X)

RCD: 150mA

STANDBY

OUTPUT

CURRENT

TEST





MULTI REGION **DESIGN** 



UK / EURO / **AUSTRALIAN** + ADDITIONAL REGIONS



**NO TRIP** DESIGN



**SUITABLE FOR RCD PROTECTED SUPPLIES** 

**CLEAR LED INDICATION OF ACTIVE TERMINALS** 

REGION SPECIFIC **DEDICATED SOCKET BUILT** INTO FRONT PANEL FOR SAFE. CONVENIENT **CONNECTION** 



**TACTILE SOFT-KEYS LINKED TO ON-SCREEN FUNCTION-SPECIFIC MENUS FOR CLEAR. CONCISE USER OPERATION** 

**CLEAR. BRIGHT LCD FOR DISPLAY OF SELECTED FUNCTIONS. SETTINGS AND MEASUREMENTS** 

**FULL RANGE CONTROL AND** INDIVIDUAL DIGIT ADJUST VIA **OUTPUT CONTROL SECTION** 

P

RMS

**ERSY MANUAL ENTRY OF TEST VALUES USING BUILT-IN NUMERIC KEYPAD** 

INS RES

CONT

ACV O/P

**INTUITIVE INTERFACE** . **DEDICATED BUTTONS** FOR EACH FUNCTION

TRANSMILLE





**REAR INPUT TERMINALS** SAFE & OPTION **EASY TO FOR CUSTOM CONNECT LOOP VALUES** 



DIRECT CONNECTION TO SOCKETS **FOR SAFE** MAINS / LINE **TESTING** 







**DEDICATED FUNCTION KEYS FOR EACH TYPE OF TESTER** 

### **INSULATION TESTERS**



Provides all the necessary functionality required to calibrate a wide range of insulation testers.

### **Resistance to 10GOhms**



Continuously variable Insulation resistance to 10GOhms @ 1kV. Resistance muliplier option to 10 TOhms / 15kV available

### **Test Voltage Measurement**



Measures insulation test voltage & current - with 16th/17th Edition compliance

# **Continuity Resistance & Current**



3 ranges to 1kOhm (variable from 0.10hm to 200hms) and current measurement to 320mA (@10hm)

# **AC Voltage Output**



5 AC voltage outputs at 50V• 101 · 7V 100 V 100 V 200 100V•200V•230V•300V•400V

### PATS & EARTH BOND TESTERS

3200 ELECTRICAL TEST EQUIPMENT CALIBRATOR



A rapid testing solution for calibrating all PAT functions. Also ideal for earth/ground bond testers up to 30A test current.

### **Earth Bond Resistance & Current**



10 precision resistance values with current measurement from 100mA

### **Insulation Resistance**




Adjustable resistance to 10GOhms - ideal for checking pass/fail levels

# Flash Voltage & Leakage Current



Class 1 & 2 flash voltage & current measurement plus 3 AC leakage ranges to 7mA

# **Load Testing**



Open circuit, short circuit and 0.13kVA load checks PAT operation / run tests

### **RCD TESTERS**



Simply plug in the RCD tester to the RCD test socket and start calibrating. Built-in UUT fault detection.

### **RCD Current Measurement to 3A**



RMS and peak current measurements for all types of tester using digital waveform capture & analysis. Graphical Indication of phase start

# RCD Trip Time 20ms to 5s



Accurate & repeatable trip times entered simply via the keyboard provide easy

#### **RCD Current Duration**



The 3200 makes this normally difficult measurement straight forward with this dedicated function

### **LOOP TESTERS**



ENTER

Calibrate these instruments quickly and safely. Auto loop option for accurate correction of the supply line impedance.

### **Loop Resistance**



10 precision resistance values incorporating line input impedance - either entered directly or obtained using the auto loop measurement option

### **BREAKDOWN / HIPOT TESTERS**



External adapter for calibration of breakdown / hipot testers. Measures ACV/DCV to 12kV and output current to 20mA

### **High Voltage Measurement to 12kV**



4 Voltage ranges : AC/DC 3kV & 12kV 6 Current range: AC/DC 200uA, 2mA & 20mA

9 Load resistors for current measurements: 50kW (20mA) to 20MW (20uA) @ 1kV

# OPTIONAL ADAPTERS

DIGITAL CONTROL **FOR QUICK** 

**SELECTION OF RANGES** 

& OUTPUTS

### **15kV INSULATION ADAPTER**



- CALIBRATE UP TO 15kV **INSULATION TESTERS**
- 200hm to 2000hms/10T0hm ■ CONNECTS DIRECTLY TO 3200

# PAT FLASH TEST ADAPTER



- CLASS 1 : 1.5kV TESTING ■ CLASS 2 : 3kV TESTING
- CONNECTS DIRECTLY TO 3200

### BREAKDOWN / HIPOT ADAPTER



- 3kV & 12kV AC/DC
- **MEASUREMENT RANGES 200uA / 2mA / 20mA**
- **CURRENT RANGES** ■ CONNECTS DIRECTLY TO 3200

### **HIGH VOLTAGE PROBE**



- 12kV INPUT
- CONNECTS DIRECTLY TO 3200 ■ IDEAL FOR TESTING HV
- **SOURCES**

# **INSULATION TESTER CALIBRATION**

**COMPREHENSIVE INSULATION TESTER CALIBRATION** 





# **CONTINUITY & INSULATION TESTERS**


The 3200 provides all the necessary functionality required to support calibration of a wide range of insulation testers.





Safe, convenient connection to Insulation terminals

## **CONTINUITY RESISTANCE & CURRENT**



Continuity resistance & current testing ranges include:

- 0.02 Ohms (zero) test point
- 0.2 to 20 Ohms (continuously variable)
- 100 Ohms test point
- 1kOhm test point
- Current measurement to 320mA @ 10hm

A high accuracy option (0.25%) is available to support the new generation of higher accuracy insulation testers.


# INSULATION RESISTANCE TO 2G0hms (10G0hms / 1T0hm 0PTIONS)



Continuously variable Insulation resistance to 2GOhms @ 1000V. A high accuracy option (0.1%) is available to support the new generation of higher accuracy insulation testers.

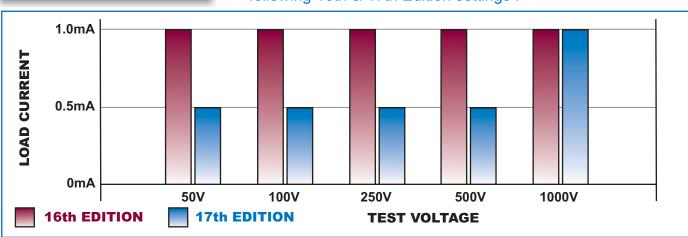
An extended 10GOhm option is available to support testers measuring higher resistance values. The high resistance adapter supports high voltage (to 15kV) testers with measurement capabilities up to 1TOhm.

# TEST VOLTAGE MEASUREMENT (16TH/17TH EDITION COMPLIANCE)



With the introduction of 17th Edition regulations, the minimum insulation resistance values have been changed from the 16th Edition requirements. The 3200 provides compliance to both sets of regulations, with 16th and 17th Edition modes available at the press of a button.

Insulation test voltage measurement is performed using the following 16th & 17th Edition settings:




### 10 GOhm: INSULATION RESISTANCE OPTION



Extends the resistance range of the standard 2 Gohms to 10 GOhms to support the new generation of insulation testers with extended insulation ranges.

This internally fitted option is retro-fittable to allow upgrade to meet changing user workloads.

# **AC VOLTAGE OUTPUT**



5 AC voltage outputs @ 50V • 100V • 200V • 230V • 300V • 400V are available for checking the AC measurement function on testers. These outputs are monitored from the supply, with the measured value displayed on 3200 in real-time.

When used with ProCal software, the monitored value is automatically read back from the 3200 via the interface.

# **HIGH RESISTANCE INSULATION ADAPTER OPTION**



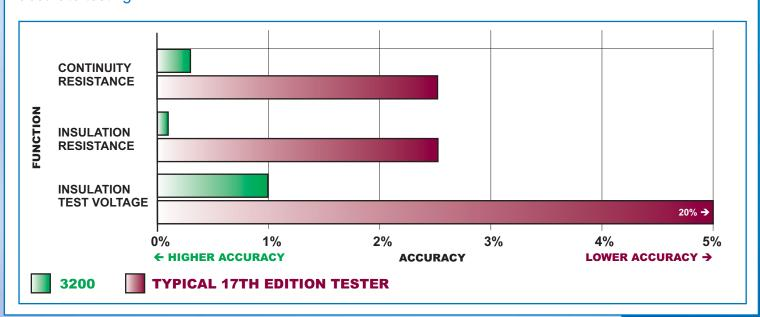
The high resistance insulation adapter for the 3200 provides a low cost solution for the resistance calibration of some makes of high voltage (above 1kV) insulation testers avoiding the problem of obtaining calibrated high value, high voltage resistors.

The adapter both increases the test voltage at which calibration can be performed\*, and also increases the resistance range of the 3200 by a factor of 100. This allows the standard 3200 to be used for resistance calibration of testers up to 15kV at up to 200 GOhms. With the 10G option fitted to the 3200 values up to 10 TOhm can be simulated.

\* Note : Adapter does not measure test voltage

# SUPERIOR ACCURACY: COMPREHENSIVE TESTER SUPPORT

The 3200 has been designed from the outset as a high accuracy reference for testing of electrical test equipment. Its accuracy provides a superior stand-off ratio better than 4:1 - essential for complete and accurate testing.



# **RCD TESTER CALIBRATION**

### RCD TESTER CALIBRATION WITH DIGITAL WAVEFORM CAPTURE





# **RCD OVERVIEW**

Increasingly in modern installations, earth leakage circuit breakers are used to provide protection in addition to conventional fuses and circuit breakers. These devices are referred to by a variety of names including RCD (Residual Current Devices), RCCB (Residual Current Circuit Breaker), ELCB (Earth Leakage Circuit Breaker) and GFI (Ground Fault Interrupt).

The devices operate by sensing when the current in the phase and neutral conductors within an installation are not equal and opposite. Any imbalance would imply that an additional path existed for the current to flow, invariably through the earth due to excessive leakage and/or fault situation.

RCD testers are designed to simulate a range of fault currents, with restrictions on the duration of the fault current, and to time the operation of the device. This will indicate the ability of the RCD to interrupt a particular fault current within certain time limits to ensure protection against fire, damage and electrocution.

It is important to understand that an RCD tester does not generate the current, but acts as a resistor allowing current to flow from the live to earth, simulating a fault. The 3200 measures the current flowing back to earth taken by the tester and at the set time disconnects the supply allowing the trip time measurement function of the tester to be verified.

Simply plug in the RCD tester to the RCD test socket and start calibrating. Pre-trip tests & current ramps from the tester are detected automatically allowing quick, accurate measurements.

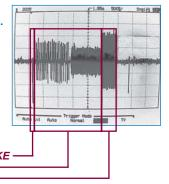


Safe, convenient connection to RCD test socket

# **DIGITAL WAVEFORM CAPTURE**

The 3200 incorporates digital waveform capture & analysis to monitor the input signal. Certain testers may produce a switch on 'spike' which can be larger than the trip current being tested. Most modern testers also perform a 'no-trip' pretest before the actual trip test begins. The 3200 seamlessly detects and handles these events to ensure accurate measurements are made every time.

RCD TESTER 'TURN ON' SPIKE PRE-TEST FULL TEST



# **RCD CURRENT MEASUREMENT TO 3A**



RMS and Peak current measurements for all types of tester using digital waveform capture & analysis.

*Graphical* indication of phase start.

± 180° and DC test modes.

# RCD TIME MEASUREMENT 20ms TO 5s



Accurate & repeatable trip times entered simply via the keyboard provide easy calibration.

# **RCD FAULT CURRENT DURATION**



The 3200 makes this normally difficult measurement straight forward with this dedicated function to support current duration measurement.

# RCD / LOOP TESTER FAULT DETECTION



A common fault with RCD and loop testers is to fail with short circuit between live and earth. Connection of such a faulty tester directly to mains power may result in blown fuses or calibrator damage. To overcome this problem the 3200 is designed with a built in fault detection system which ramps the loop impedance down, aborting the test should a faulty tester be detected.

# **LOOP TESTER CALIBRATION**

LOOP TESTER CALIBRATION WITH LINE IMPEDANCE MEASUREMENT




Calibrate these instruments quickly and safely - the auto loop option ensures accurate correction for the supply loop impedance.



Safe, convenient connection to LOOP test socket



# LOOP TESTING : 10 VALUES



- 10 precision resistance values incorporating line impedance
- Supports manual entry or auto measurement of line impedance (auto loop option)

# AUTO LOOP IMPEDANCE CORRECTION OPTION



The auto loop impedance measurement and correction function provides an easy way to measure the loop impedance and add this to the calibrated resistance values stored in the 3200.

At the press of a button, the 3200 measures the loop impedance of the supply it is connected to and adds this measured value to the calibrated value displayed when a loop resistor is selected. For example a measured loop impedance of 0.15 Ohms will result in a corrected value of the [calibrated value] + [0.15 Ohms]. This provides accurate and repeatable method for calibrating loop testers even when calibrating on-site.

# **CUSTOM LOOP VALUE OPTION**

The earth bond resistance function includes 10 precision resistance values from 0.05 Ohms to 1kOhm. Additional values are supported using the **rear terminal option** for connection of user's own custom loop resistors.

# LOOP OVERVIEW

Loop testers measure the resistance in ohms of the mains supply at a power socket. Most loop testers only measure the resistance of the live (Phase) to earth resistance, some testers can also measure the live to neutral circuit resistance.

Loop testers can also display the PSCC (Prospective Short circuit current), sometimes called the PFC (Prospective fault current). Loop testers work by applying a heavy load, usually 23 Amps, for a short duration and measuring the drop in voltage when the load is applied, then using ohms law display the loop resistance.

To calibrate a loop tester first the loop impedance of the supply must be known. Several known values of resistance must then be inserted in the loop to increase the loop resistance so the tester can be calibrated at several points.

The resistance can either be in the live or earth return (it is common practice to place the resistors in the earth return for safety reasons). The value displayed on the tester can then be compared to that of the known value of the resistor. plus the loop resistance of the supply.

The 3200 has 10 calibrated resistance values which are non inductive and are able to withstand the 23 Amps needed.

# PORTABLE APPLIANCE TESTER CALIBRATION





**COMPREHENSIVE SUPPORT WITH FLASH TESTING ADAPTER OPTION** 

# **PORTABLE APPLIANCE TESTER CALIBRATION**

A rapid testing solution for calibrating all PAT functions. Also ideal for earth/ground bond testers up to 30A test current.

The 3200 combines all the necessary functions to provide comprehensive portable appliance tester calibration.

Before the availability of a combined electrical test calibrator, techniques for calibrating PATs involved many



separate items of test equipment including high current meters to 30A, high voltage measurement capabilities for flash test functions and high resistance boxes with potentially lethal voltages present.

The 3200 packages all these elements into a single box solution including high / low resistances, current measurement to 30A and flash test voltage and current measurement. These measurement functions use dedicated terminal connections on the front panel of the 3200, providing safe and convenient operation.



# **EARTH BOND RESISTANCE**





The 3200 provides easy connection for earth bond resistance tests using a front panel mounted 'floating' earth stud. The 3200 is supplied with a calibrated PAT lead to connect to the PAT mains socket for the best accuracy.

The earth bond resistance function includes 10 precision resistance values from 0.05 Ohms to 1kOhm. Additional values are supported using the rear terminal option for connection of user's own custom resistors.

### **COMPREHENSIVE PAT SUPPORT**

The 3200 supports older portable appliance testers which cannot be calibrated with the earth bond lead connected to earth - the bond resistors must be floating with respect to the earth supply current.

# **EARTH BOND CURRENT MEASUREMENT**

Fully featured with 3 ranges to match the most common test current, the 3200 includes 100mA, 10A and 30A ranges with 30% over range capability. The test current is measured over the 5 second period as required for earth bond testing and the value stored and displayed on the 3200. Earth bond current can be measured into 20 mOhms or 0.1 Ohm as required by the specifications of the PAT (UUT).

# **LEAKAGE CURRENT**



The 3200 provides preset leakage points enabling the 3200 to test the PAT leakage function at three nominal values.

2mA 4.7mA

Using the optional adapter, touch leakage can also be tested using the 3200 calibrator for the complete solution. 7.7mA


**Ranges** 

# PAT FLASH / HI-POT & BREAKDOWN TESTER CALIBRATION

PAT FLASH TEST ADAPTER · HIPOT-BREAKDOWN TESTER OPTION




# FLASH VOLTAGE & CURRENT CALIBRATION (OPTION)



The flash test option provides a safe and easy method for measuring PAT flash voltage and current at Class 1 and Class 2 settings.

The design of the flash test adapter allows direct connection of the PAT flash probe, holding it down safely on the voltage input connector of the adapter.



# **INSULATION RESISTANCE**




Variable resistance to 2 GOhms (10 GOhms option) - ideal for checking pass/fail levels. Connection is made to the dedicated PAT IEC socket for this type of measurement.

# **LOAD TESTING**



The 3200 can connect from Live to Neutral to either an open circuit, short circuit or a 0.13kVA simulated load to test operation / run test functions.

# HIPOT / BREAKDOWN TESTER CALIBRATION (OPTION)



# **4 VOLTAGE / 6 CURRENT RANGES**

■ 4 Voltage ranges: AC/DC 3kV & 12kV

■ 6 Current range : AC/DC 200uA, 2mA & 20mA

■ 9 Load resistors for current measurements 50kOhms (20mA) to 20MOhms (20uA) @ 1kV



The Hipot / Breakdown tester adapter offers a unique solution to the safe, fast calibration of both voltage output and leakage current measurements on hipot & breakdown testers. Designed to sit flat on the worktop the high voltage probes, with a switch in the handle often used with breakdown testers, can be safely pressed down on the adapter terminals.

The breakdown adapter provides 3kV & 12kV voltage measurement ranges for both AC and DC. LED's indicate which terminal should be used.

To calibrate the output / leakage current display of the hipot / breakdown tester the adapter provides 9 high power resistors to provide current loads of up to 20mA @1000V - a function not available on other calibrators.



# **AUTOMATED SOFTWARE CALIBRATION**





**EFFICIENT. COST EFFECTIVE SOFTWARE CONTROLLED CALIBRATION** 

# EASY TO USE SOFTWARE FOR FAST & ACCURATE TESTING

Transmille ProCal software provides easy control of the 3200, with pre-set test points for each model of tester. The software takes care of setting the 3200 to the correct function and output - the user simply follows on-screen prompts and confirms measurements or enters readings from the tester.



ProCal software provides an easy to use package, with simple function select using drop down boxes and is focused on providing a complete solution for the laboratory or service center, with an easy learning curve for new users ensuring rapid return on investment.

The use of software is the key to realising a cost-effective electrical test solution. whether it is for in-house / maintenance support or for commercial calibration services. Built-in procedure wizards for each type of tester allow procedures to be created in minutes, with a library of procedures also available for popular testers.



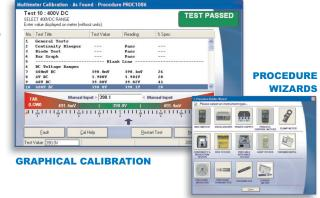
# **PROCAL: MULTI DISCIPLINE CALIBRATION SOFTWARE**

- > UNIVERSAL CALIBRATION SOFTWARE
- **FAST PROCEDURE CREATION PROCEDURE WIZARDS**
- **CREATE & PRINT CERTIFICATES ON PLAIN PAPER**
- M3003 / GUM UNCERTAINTIES
- **SUPPORTS CRYSTAL REPORTS**
- > CALIBRATION PRICING SUPPORT









### PROCAL PROGRAM SUITE









# CONDENSED SPECIFICATIONS

3200 SERIES ELECTRICAL TEST EQUIPMENT CALIBRATOR





### CONTINUITY TESTING

### **Continuity Resistance**

Continuity Variable Range:  $0.2\Omega$  to  $20\Omega$  ( $0.01\Omega$  Resolution)

Continuity Fixed Outputs :  $100\Omega$  :  $1k\Omega$ **Standard Accuracy** :  $1\% \pm 25 \text{m}\Omega$ High Accuracy (Option) :  $0.25\% \pm 25 \text{m}\Omega$ 

### Continuity Current Measurement (Into $1\Omega$ )

Range : 0 to 320mA (0.1mA Resolution)

**Accuracy** : 1.3% ± 6 Counts

## INSULATION TESTING

#### **Insulation Resistance**

 $10k\Omega$  to  $2G\Omega$  ( $10G\Omega$  Option : 5%) Range **Accuracy**  $10k\Omega$  to  $5M\Omega$  0.3% (0.1% Option)

 $5M\Omega$  to  $2G\Omega$  3% (1% Option)

Resolution  $10k\Omega$ 

Max Volt/Power 1.1kV or 1 WATT (15kV Option)

#### **Insulation Test Voltage Measurement**

50V, 100V, 250V, 500V, 1kV Ranges

(0.1V Best Resolution)

**Current Measurement:** 0.5mA, 1mA 1% ± 8 Counts Accuracy

**AC Voltage Output** 

Range 100V. 200V. 230V. 300V. 400V

Accuracy 0.2% ± 1 Counts

### RCD TESTING

Range : 20ms to 5s (10ms Resolution)

> : ± 0.7ms **Accuracy**

**Current** Range : 3mA to 3A

> Resolution : 0.01mA (to 200mA)

: 0.1mA (to 1A) • 1mA (to 3A) : < 190ms 5% ± 20 Counts Accuracy

: up to 5s 1.2% ± 6 Counts

Timing Modes : Immediate & Zero Crossing

**Current Modes**: I, 1/2 I, 2I, & 5I Display Modes: 0° and 180° Phase

: 0.1ms

**Duration** Range : 10ms to 5s

### LOOP TESTING

Resolution

#### **Resistances**

 $0.05\Omega$ ,  $0.1\Omega$ ,  $0.22\Omega$ ,  $0.33\Omega$ ,  $0.5\Omega$ ,  $1\Omega$ ,  $5\Omega$ ,  $10\Omega$ ,  $100\Omega$ ,  $1k\Omega$ Resolution :  $0.1 \text{m}\Omega$  (to  $10\Omega$ );  $1 \text{m}\Omega$  (to  $1 \text{k}\Omega$ )

**Accuracy**  $0.5\% \pm 4m\Omega$ 

### **Auto Loop (Option)**

**Maximum Correction** 100μΩ Resolution

 $\pm 18 m\Omega$ **Accuracy** Measurement Current: 4A

**CORRECTS FOR SUPPLY LOOP** IMPEDANCE.

**AUTOMATICALLY** 

### PAT TESTING

### **Earth Bond Resistance**

**Values** See Loop Values **Accuracy**  $0.5\% \pm 4m\Omega$ 

Resolution :  $0.1 \text{m}\Omega$  (to  $10\Omega$ ) :  $1 \text{m}\Omega$  (to  $1 \text{k}\Omega$ )

### **Earth Bond Current Measurements**

100mA, 10A, 30A Ranges 1mA, 10mA, 10mA Resolution Accuracy 1.5% ± 6 Counts

### **PAT Insulation Resistance**

 $30k\Omega$  to  $2G\Omega$  ( $10k\Omega$  Resolution) Accuracy : See Insulation Resistance

**PAT Leakage** 

: 2mA, 4.7mA, 7.7mA (1uA Resolution) Ranges

: 1.5% ± 2 Counts Accuracy

#### **PAT Leakage Test Voltage**

: 100V to 300V RMS (0.1V Resolution) Range

**Accuracy** : 1.5% ± 9 Counts

**Load Testing** 

Ranges : S/C. O/C & 0.13kVA

:  $440\Omega \pm 5\%$ **Accuracy** 

# PAT TESTING: FLASH (OPTION)

### **Flash Test Voltage**

Class 1 1kV to 1.8kV (1V Resolution) **Load Resistance** 600kΩ (2.5mA @ 1.5kV) Class 2 2kV to 3.6kV (1V Resolution) **Load Resistance** 1.2MΩ (2.5mA @ 3kV)

Accuracy (Class 1&2) 4% ± 10 Counts

#### **Flash Current Measurement**

Range 1mA to 3mA Resolution 10uA 5% Accuracy

# BREAKDOWN TESTING (OPTION)

3kV • 12kV Range Resolution: 10V

Accuracy 0.5% ± 3 Counts

Range 200uA • 2mA • 20mA 100nA • 1uA • 10uA Resolution: Accuracy : 0.5% ± 4 Counts (200uA)

# **LINE VOLTAGE MEASUREMENT**

Range 200V to 260V Resolution 0.1V

0.8% ± 6 Counts Accuracy

### GENERAL SPECIFICATIONS

: 230V/110V 50Hz /60Hz Line Power Dimensions : 45 x 44 x 14cm • Weight : 10kgs

Warm-up Time: Double the time last used to 20 minutes max.

: RS232 • USB (Via Adapter) Interface